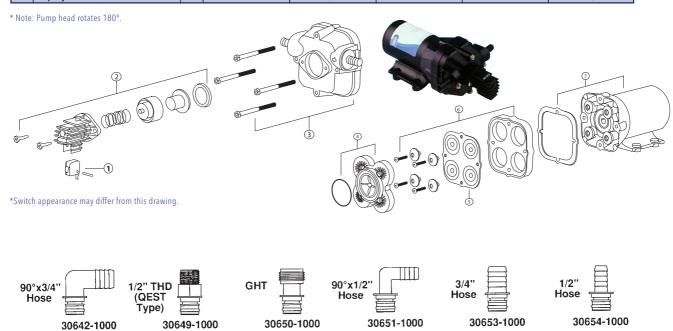
OLD 30XXX SERIES PAR-MAX PUMPS



	Water System Pumps								
Key	Description	Qty	30600 Series	30620 Series	30710 Series	30720 Series			
1	Micro Switch	1	18753-0141	18753-0141	18753-0141	18753-0141			
2	Pressure Switch	1	37121-0010	37121-0010	37121-0010	N/A			
	Low Pressure Switch	1	44814-1000	44814-1000	N/A	N/A			
3	Body Kit	1	30608-1000	30608-1000	30608-1000	30608-1000			
4	Valve Kit	1	30613-1001	30613-1001	30613-1001	30613-1001			
5	Diaphragm Kit	1	30617-1000	30617-1000	30617-1000	30617-1000			
6	Plate/Piston Kit	1	30682-1000	30682-1000	30682-1000	30682-1000			
7	Motor Kit 12Vdc EMC	1	18753-0575	18753-0577	18753-0572	18753-0577			
	Motor Kit 12Vdc	1	18753-0444	18753-0463	N/A	18753-0463			
	Motor Kit 24Vdc EMC	1	18753-0576	18753-0578	18753-0573	18753-0578			
	Motor Kit 24Vdc	1	18753-0451	18753-0464	N/A	18753-0464			
	¹/₂" Barb	2	30654-1000	30654-1000	N/A	N/A			
Et3	1/2" Threaded (QEST)	2	30649-1000	30649-1000	N/A	N/A			
Standard Ports Kits	³/₄" Barb	2			30653-1000	30653-1000			
Sta	Pumpgard™ Strainer	1	46400-0002	46400-0002	46400-0002	46400-0002			
	Spray Nozzle	1	N/A	N/A	30703-1000	N/A			

	Bilge/Washdown Pumps								
Key	Description	Qty	30621 Series	30631*	30700-00X2 & 30700-00X4	30700-03X2 & 30700-03X4	30705		
1	Micro Switch	1	18753-0141	N/A	18753-0141	18753-0141	N/A		
2	Pressure Switch	1	37121-0010	N/A	44050-1000	44050-1000	N/A		
	Low Pressure Switch	1	44814-1000	N/A	N/A	N/A	N/A		
3	Body Kit	1	30608-1000	30608-1001	30608-1000	30608-1000	30608-1001		
4	Valve Kit	1	30613-1001	30613-1001	30613-1001	30613-1001	30613-1001		
5	Diaphragm Kit	1	30617-1000	30617-1000	30617-1000	30617-1000	30617-1000		
6	Plate/Piston Kit	1	30682-1000	30682-1000	30682-1000	30682-1000	30682-1000		
7	Motor Kit 12Vdc EMC	1	18753-0577	18753-0579	18753-0579	18753-0579	18753-0579		
	Motor Kit 12Vdc	1	18753-0463	18753-0489	18753-0489	18753-0489	18753-0489		
	Motor Kit 24Vdc EMC	1	18753-0578	18753-0595	18753-0595	18753-0595	18753-0595		
	Motor Kit 24Vdc	1	18753-0464	18753-0490	18753-0490	18753-0490	18753-0490		
	1/2" Barb	2	30654-1000	N/A		30654-1000	N/A		
	1/2" Threaded (QEST)	2	30649-1000	N/A		N/A	N/A		
	3/4" Barb	2	30653-1000	30653-1000	30653-1000		30653-1000		
	Pumpgard™ Strainer	1	36400-0000	46200-0000	46400-0000	46400-0002	46200-0000		
	Spray Nozzle	1		N/A	30703-1000	30704-1000	N/A		



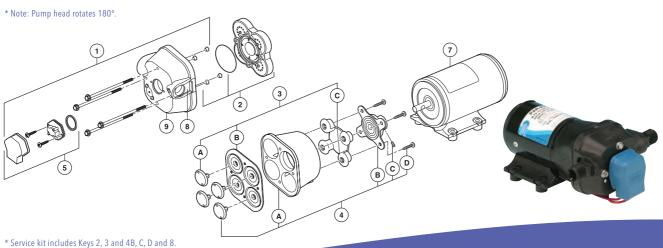
NEW 31XXX SERIES PAR-MAX PUMPS

	PAR-Max 1	Automatic	Water Syst
Pump Service Parts List			
Description	Part No	42630-2900	42631-2900
Pump head Repair Kit	42632-0000	Х	Х
Motor/Housing Kit	42633-0000	Х	Х
Pressure Switch Assy.	42634-0000	Х	

te	tem Pump & Manual Demand Pump							
Г	Strainers							
	Pump Series	Strainer No	Inlet	Outlet	Screen			
1	42630-2900	36400-0003	³/8" Barb	³/8" Barb	40 Mesh			
	42631-2900	36400-0003	³/8" Barb	³/8" Barb	40 Mesh			

	PAR-Max 2+, PAR-Max 3 & PAR-Max 4 Water System Pump							
Key	Description	Qty	31595 Series	31600 Series	31620 Series	31630 Series		
1	Upper Housing XXXXX-0092	1	18910-4040	18910-4040	18910-4040	18910-4040		
	Upper Housing XXXXX-0094	1	18910-4040	18910-4040	18910-4040	18910-4040		
	Upper Housing XXXXX-0292	1	18910-4025	18910-4025	18910-4025	18910-4025		
	Upper Housing XXXXX-0294	1	18910-4025	18910-4025	18910-4025	18910-4025		
2	Valve Kit	1	18911-7030	18911-7030	18911-7030	18911-7030		
3	Diaphragm Kit	1	18912-3040	18912-3040	18912-3040	18912-3040		
4	Lower Housing Kit	1	18915-9000	18915-9002	18915-9002	18915-9002		
5	Pressure Switch XXXXX-0092	1	37121-0010	37121-0010	37121-0010	37121-0010		
	Pressure Switch XXXXX-0094	1	37121-0010	37121-0010	37121-0010	37121-0010		
	Pressure Switch XXXXX-0292	1	44814-1000	44814-1000	44814-1000	44814-1000		
	Pressure Switch XXXXX-0294	1	44814-1000	44814-1000	44814-1000	44814-1000		
6*	Service Kit	1	18920-9042	18920-9043	18920-9043	18920-9043		
7	Motor Kit – 12V EMC COMP	1	18919-0134	18919-0131	18919-0132	18919-0133		
	Motor Kit – 24V EMC COMP	1	18919-1055	18919-1052	18919-1053	N/A		
8	Slide Clips	1	30648-1000	30648-1000	30648-1000	30648-1000		
9	Pumphead Assy. XXXXX-0092	1	18914-6240	18914-6340	18914-6340	18914-6340		
	Pumphead Assy. XXXXX-0094	1	18914-6240	18914-6340	18914-6340	18914-6340		
	Pumphead Assy. XXXXX-0292	1	18914-6225	18914-6325	18914-6325	18914-6325		
	Pumphead Assy. XXXXX-0294	1	18914-6225	18914-6325	18914-6325	18914-6325		
	Pumpgard Strainer with Support	1	-	-	-	36400-9000		

	PAR-Max 3 & PAR-Max 4 Washdown/Baitewell & Shower Drain/General Purpose								
Key	Description	Qty	31605 Series	31610 Series	31631 Series	31705 Series	31700 Series		
1	Upper Housing	1	18910-4050	18910-4000	18910-4000	18910-4000	18910-4050		
2	Valve Kit	1	18911-7030	18911-7010	18911-7010	18911-7010	18911-7030		
3	Diaphragm Kit	1	18912-3040	18912-3050	18912-3050	18912-3050	18912-3040		
4	Lower Housing Kit	1	18915-9002	18915-9005	18915-9005	18915-9005	18915-9002		
5	Pressure Switch	1	44050-1000	N/A	N/A	N/A	44050-1000		
6*	Service Kit	1	18920-9043	18920-9053	18920-9053	18920-9053	18920-9043		
7	Motor Kit – 12V EMC COMP	1	18919-0139	18919-0139	18919-0140	18919-0140	18919-0140		
	Motor Kit – 24V EMC COMP	1	18919-1061	18919-1061	18919-1062	18919-1062	18919-1062		
8	Slide Clips	1	30648-1000	30648-1000	30648-1000	30648-1000	30648-1000		
9	Pumphead Assy.	1	18914-6350	18914-6300	18914-6300†	18914-6300	18914-6350		
	Pumpgard™ Strainer US	1	46400-0000	46400-0000	46400-0000	46400-0000	46400-0000		
	Pumpgard™ Strainer EC	1	46400-0002	46400-0002	46400-0002	46400-0002	46400-0002		
	Spray Nozzle US	1	30703-1000	=	=	-	30703-1000		
	Spray Nozzle EC	1	30704-1000	-	-	-	30704-1000		

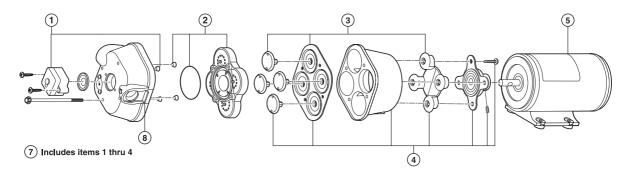


SENSOR MAX VSD & DUAL MAX VSD



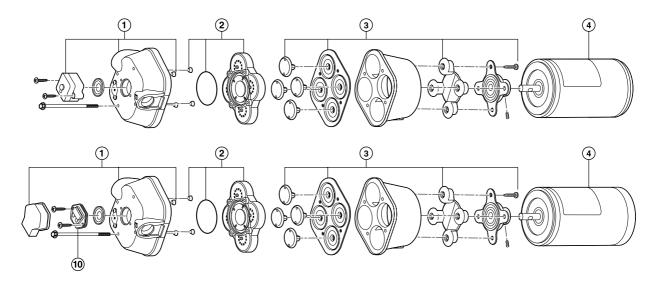
	Sensor Max™ VSD							
Key	Description	31750	31755					
0	Service Kit*	18920-9043	18920-9043					
1	Upper Housing with Sensor Housing	18910-4027	18910-4028					
2	Check Valve Assembly	18911-7030	18911-7030					
3	Diaphragm Assembly (includes screws)	18912-3040	18912-3040					
4	Lower Housing Assembly	18915-9002	18915-9002					
5	Motors with Sensor	18919-0128	18919-0127					
7	Pump Head Assembly	18914-6037	18914-6038					
9	Pumpgard™	46400-9500	46400-9500					





	Dual Max VSD							
Key	Description	Upper Pump	Lower Pump					
	31765-0092 12 VDC							
1	Upper housing	18910-4028	18910-4040					
2	Valve Assembly	18911-7030	18911-7030					
3	Lower Housing	18915-9002	18915-9002					
4	Diaphragm Assembly	18912-3040	18912-3040					
5	Motor	18919-0127	18919-0132					
	Pressure Switch	N/A	37121-0010					
	Service Kit	18920-9043	18920-9073					
	31765-0094 24 VDC							
1	Upper housing	18910-4028	18910-4025					
2	Valve Assembly	18911-7030	18911-7030					
3	Lower Housing	18915-9002	18915-9002					
4	Diaphragm Assembly	18912-3040	18912-3040					
5	Motor	18919-0127	18919-1053					
	Pressure Switch	N/A	37121-0010					
	Service Kit	18920-9043	18920-9043					

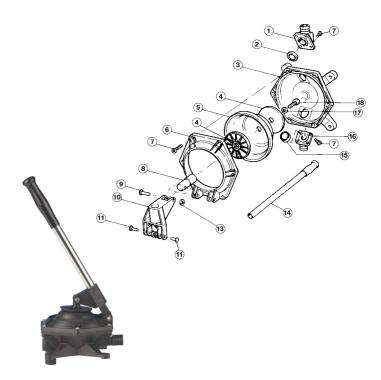




AMAZON MANUAL DIAPHRAGM PUMPS

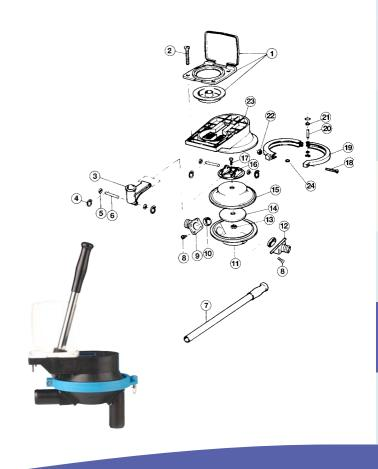
	29240-0000 Bulkhead					
R	Repair Kits Available					
Kit	Part No	Description				
Α	29246-1000	MAJOR SERVICE KIT				
В	29241-1000	PORTS KIT				
С	29243-1000	CLAMP RING & ROCKER KIT				

Key	Description	Qty Per	Part No	Qty per Repair Kit		
		Pump		Α	В	С
1	OUTLET PORT	1			1	
2	OUTLET VALVE	1		1	1	
3	BODY	1	29242-1000			
4	DIAPHRAGM PLATE	2				2
5	DIAPHRAGM	1		1		
6	CLAMP RING	1				1
7	SCREW	14		2	2	3
8	CON ROD	1				1
9	CLEVIS PIN (LONG)	1				1
10	ROCKER	1				1
11	CLEVIS PIN (SHORT)	1				1
13	WASHER	1				1
14	HANDLE	1	29267-1000			
15	INLET VALVE	1		1	1	
16	INLET PORT	1			1	
17	WASHER	1		1		1
18	BOLT	1				1



	29250 Series Thrudeck						
R	Repair Kits Available						
Kit	Part No	Description					
Α	29256-1000	MAJOR SERVICE KIT					
В	29241-1000	PORTS KIT 1"					
	29241-1010	PORTS KIT 1 ¹ / ₂ "					
С	29252-1000	CLAMP RING ASSEMBLY					
D	29254-1000	ROCKER ASSEMBLY					

Key	Description	Qty Per	Part No	Qty per Repair Kit			
		Pump		Α	В	C	D
1	THROUGH DECK KIT	1	29279-0000				
2	SCREW	4					
3	ROCKER	1					1
4	RING CLIP	6				2	4
5	WASHER	4					4
6	CLEVIS PIN (LONG)	2					2
7	HANDLE	1	29267-1000				
8	SCREW	8		2	2		
9	OUTLET PORT	1			1		
10	FLAP VALVE	2		2	2		
11	LOWER BODY	1					
12	INLET PORT	1			1		
13	NYLOC NUT	1		1			1
14	DIAPHRAGM PLATE (LOWER)	1					1
15	DIAPHRAGM	1		1			
16	DIAPHRAGM PLATE (UPPER)	1					1
17	BOLT	1					1
18	SCREW	1		1		1	
19	DIAPHRAGM CLAMP RING	2				2	
20	CLEVIS PIN (SHORT)	1				1	
21	WASHER	2				2	
22	NUT	1				1	
23	UPPER BODY	1					
24	O-RING	1		1		1	



AMAZON MANUAL DIAPHRAGM PUMPS



	29270-0000 Universal						
R	Repair Kits Available						
Kit	Part No	Description					
Α	29276-1000	MAJOR SERVICE KIT					
В	29275-1000	PORTS KIT					
С	29272-1000	CLAMP RING & ROCKER KIT					

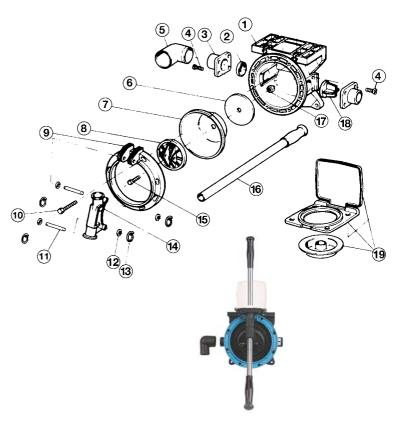
Key	Description	Qty Per	Part No	Qty pei Repair K		
		Pump		Α	В	
1	BODY	1	29271-1000			
2	INLET VALVE	1		1	1	
3	PORT	2			2	
4	SCREW	8		3	2	
5	PUSH FIT ELBOW	1	29266-1000			
6	DIAPHRAGM PLATE (INNER)	1				1
7	DIAPHRAGM	1		1		
8	DIAPHRAGM PLATE (OUTER)	1				1
9	CLAMP RING	1				1
10	SCREW	8		3		3
11	PIVOT PIN	2				1
12	WASHER	4		1		2
13	RING CLIP	4		1		2
14	ROCKER	1				1
15	BOLT	1				1
16	HANDLE	1	29267-1000			
17	NYLOC NUT	1		1		1
18	OUTLET VALVE	1		1	1	

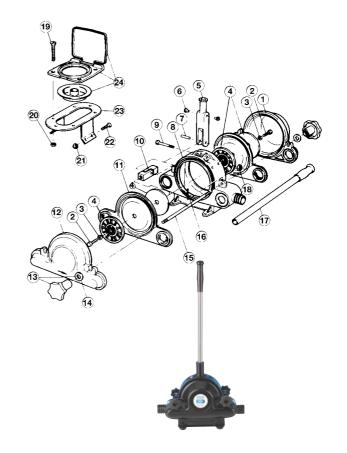
Optional Extras Available					
Key	Part No	Description			
19	29279-0000	THROUGH DECK KIT			

	29280-0000 Warrior						
R	Repair Kits Available						
Kit	Part No	Description					
Α	29286-1000	MAJOR SERVICE KIT					
В	29283-1000	BODY KIT					
С	29284-1000	ROCKER KIT					

Key	Description	Qty Per	Part No		ty pe pair	
		Pump		Α	В	С
1	LEFT HAND COVER PLATE	1	29281-1000			
2	BOLT (DIAPHRAGM PLATE)	2				2
3	WASHER	2		1		2
4	DIAPHRAGM PLATE	4				4
5	ROCKER ARM	1				1
6	BUSH					2
7	PIVOT PIN	1				1
8	BODY	1			1	
9	BOLT (ROCKER ASSEMBLY)	1				1
10	CONROD	1				1
11	DIAPHRAGM	2		2		
12	RIGHT HAND COVER PLATE	1	29282-1000			
13	KNOB & WASHER ASSY	4	29288-1000			
14	WASHER (STUD)	4		2		
15	LONG STUD	2			2	
16	ROLL PIN	2			2	
17	HANDLE	1	29287-1000			
18	NUT (ROCKER ASSEMBLY)	1				1

Οp	Optional Extras Available								
Key	Description	Qty Per Pump	Part no						
19	SCREW	6	1						
20	NUT	6							
21	NUT	4	29289-0000						
22	BOLT	4							
23	UNDERDECK BRACKET	1	1						
24	THROUGH DECK KIT	1	29279-0000						



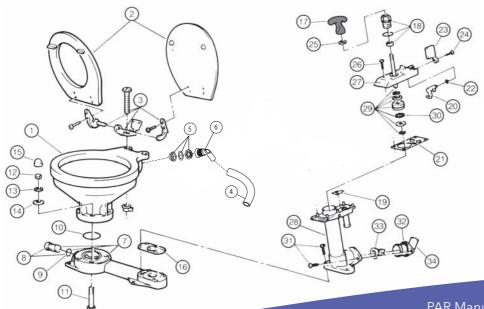


PAR MANUAL TOILETS UP TO 1997

		2909	90 & 29120 \$	Seri	es	PA	RΙ	Ma
Key	Description	Qty	Part	Qty per				
		Per	No	Repair Kit		Kit		
		Toilet		Α	В	C	D	Е
1	BOWL COMPACT TOILET	1	29096-0000					
	BOWL REGULAR TOILET	1	29126-0000					
2	SEAT, LID & HINGE SET	1						
	COMPACT TOILET		29097-1000					
	REGULAR TOILET		29127-1000					
3	HINGE SET (1 PAIR)	1						
	COMPACT TOILET		29098-1000					
	REGULAR TOILET	_	29098-2000					
4	HOSE COMPACT TOILET	1	29035-1000					
	HOSE REGULAR TOILET	1	29035-1001					
5	INTAKE SEAL +	1	58107-1000					
6	INTAKE ELBOW							
7	BASE, PLUG + O-RING ASSY	1	29041-1000					
8	PLUG + O-RING ASSY	1						
9	O-RING (PLUG)	1						
10	O-RING (BOWL)	1						1
11	BOLT	4						4
12	NUT	4						4
13	WASHER (S.S)	4						4
14	WASHER (NYLON)	4						4
15	CAP	4		2				4
16	BASE VALVE GASKET	1	29043-0000	1	1		1	
17	HANDLE	1			1	1		
18	SEAL ASSEMBLY	1	29044-0000	1	1	1		
19	TOP VALVE SEAT	1		1	1	1	1	
20	CAM				1	1		
21	TOP VALVE GASKET	1	29042-0000	1	1			
22	O-RING (FLUSH LEVER)	1		1	1	1		
23	FLUSH CONTROL LEVER	1			1	1		
24	SCREW (FLUSH LEVER)	1		1	1	1		
25	BUFFER				1	1		
26	SCREW (VALVE COVER)	6		1	6	6	1	
27	VALVE COVER	1			1	1		
28	PUMP CYLINDER	1			1		1	
29	PISTON, ROD & O-RING ASSY	1	29046-3000		1			
30	O-RING (PISTON)	1		1	1			
31	SCREW (PUMP CYLINDER)	6		1	3		3	
32	DISCHARGE FLANGE	1	29091-1000		1		1	
33	Joker Valve	1	29092-1000	1	1		1	
34	DISCHARGE ELBOW	1	29029-1000		1		1	

a	anual Toilets (up to 1997)								
		Repair Kits Available							
		Kit	Part No	Description					
		Α	29045-0000	MAJOR SERVICE KIT					
		В	29040-3000	PUMP ASSEMBLY					
		C	29094-2000	VALVE COVER ASSEMBLY					
		D	29051-2000	PUMP CYLINDER ASSEMBLY					
ı		Е	29047-0000	BASE TO BOWL MOUNTING KIT					
-									





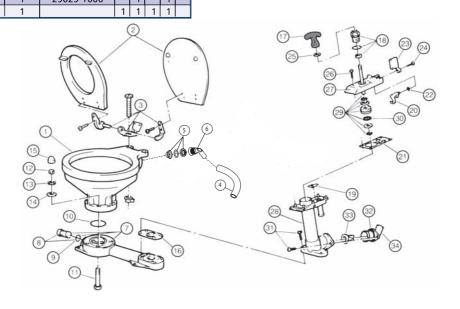
JABSCO MANUAL TOILETS 1998 TO 2007



	2:	9090-	2 & 29120-2	Se	rie	s J	abs	sco
Key	Description	Qty	Part		Q [.]	ty p	er	
		Per	No		Rep	oair	Kit	
				A	В	С	D	Е
1	BOWL COMPACT TOILET	1	29096-0000					
	BOWL REGULAR TOILET	1	29126-0000					
2	SEAT, LID & HINGE SET	1						
	COMPACT TOILET		29097-1000					
	REGULAR TOILET		29127-1000					
3	HINGE SET (1 PAIR)	1	20000 4000					
	COMPACT TOILET		29098-1000 29098-2000					
4	REGULAR TOILET HOSE COMPACT TOILET	1	29035-1000					
4		1						
5	HOSE REGULAR TOILET		29035-1001					
6	INTAKE SEAL +	1	58107-1000					
7	BASE, PLUG + O-RING ASSY	1	29041-1000					
8	PLUG + O-RING ASSY	1	29028-2000					
	(UP TO 2002 - SCREW)	-	29028-2000					
	(FROM 2003 - BAYONET)							
9	O-RING (PLUG)	1						
10	O-RING (BOWL)	1						1
11	BOLT	4						4
12	NUT	4						4
13	WASHER (S.S)	4						4
14	WASHER (NYLON)	4						4
15	CAP	4		2				4
16	BASE VALVE GASKET	1	29043-0000	1	1		1	
17	HANDLE	1			1	1		
18	SEAL ASSEMBLY	1	29044-2000	1	1	1		
19	TOP VALVE SEAT	1		1	1	1	1	
20	CAM	1			1	1		
21	TOP VALVE GASKET	1	29042-0000	1	1			
22	O-RING (FLUSH LEVER)	1		1	1	1		
23	FLUSH CONTROL LEVER	1			1	1		
24	SCREW (FLUSH LEVER)	1		1	1	1		
25	BUFFER	1		1	1			
26	SCREW (VALVE COVER)	6		1	6	6	1	
27	VALVE COVER	1			1	1		
28	PUMP CYLINDER	1			1		1	
29	PISTON, ROD & O-RING ASSY	1	29046-3000		1			
30	O-RING (PISTON)	1		1	1			
31	SCREW (PUMP CYLINDER)	6		1	3		3	
32	DISCHARGE FLANGE	1	29091-1000		1		1	
33	JOKER VALVE	1	29092-1000	1	1		1	
34	DISCHARGE ELBOW	1	29029-1000		1		1	
35	VALVE SPRING	1		1	1	1	1	

o М	Manual Toilets(1998-2007)								
	Repair Kits Available								
	Kit	Part No	Description						
	Α	29045-2000	MAJOR SERVICE KIT						
	В	29040-3000	PUMP ASSEMBLY						
	C	29094-2000	VALVE COVER ASSEMBLY						
	D	29051-2000	PUMP CYLINDER ASSEMBLY						
	Е	29047-0000	BASE TO BOWL MOUNTING KIT						



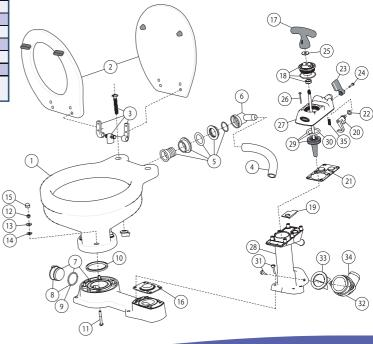


JABSCO MANUAL TOILETS 2008 ONWARDS

	29090-3 & 29120-3 Series Jabsco Twis							
Key	Description	Qty	Part		Q1	ty p	er	
	· ·	Per	No			oair		
		Toilet		A	В	С	D	Е
1	BOWL COMPACT TOILET	1	29096-0000					
	BOWL REGULAR TOILET	1	29126-0000					
2	SEAT, LID & HINGE SET	1						
	COMPACT TOILET	-	29097-1000					
	REGULAR TOILET		29127-1000					
3	HINGE SET (1 PAIR)	1						
	COMPACT TOILET		29098-1000					
	REGULAR TOILET	4	29098-2000					
4	HOSE COMPACT TOILET	1	29035-1000					
_	HOSE REGULAR TOILET	1	29035-1001	_				
5	INTAKE SEAL +	1	58107-1000					
6	INTAKE ELBOW		20044 4000	-				
7	BASE, PLUG + O-RING ASSY	1	29041-1000					
8	PLUG + O-RING ASSY (FROM 2003 - BAYONET)	1	29028-2000					
9	O-RING (PLUG)	1						Ш
10	O-RING (BOWL)	1						1
11	BOLT (S.S)	4						4
12	NUT (S.S)	4						4
13	WASHER (S.S)	4						4
14	WASHER (NYLON)	4						4
15	CAP	4		2				4
16	BASE VALVE GASKET	1	29043-0000	1	1		1	
17	HANDLE	1			1	1		Ш
18	SEAL HOUSING ASSY (FROM 2008)	1	29044-3000	1	1	1		
19	TOP VALVE SEAT	1		1	1	1	1	
20	CAM	1			1	1		
21	TOP VALVE GASKET	1	29042-0000	1	1			
22	O-RING (FLUSH LEVER)	1		1	1	1		
23	FLUSH CONTROL LEVER	1			1	1		
24	SCREW (FLUSH LEVER)	1		1	1	1		
25	BUFFER	1		1	1			
26	SCREW (VALVE COVER)	6		1	6	6	1	
27	VALVE COVER	1			1	1		
28	PUMP CYLINDER	1			1		1	
29	PISTON, ROD & O-RING ASSY	1	29046-3000		1			
30	O-RING (PISTON)	1		1	1			
31	SCREW (PUMP CYLINDER)	6		1	3		3	
32	DISCHARGE FLANGE	1	29091-1000		1		1	
33	JOKER VALVE	1	29092-1000	1	1		1	
34	DISCHARGE ELBOW	1	29029-1000		1		1	
35	VALVE SPRING (ONLY FROM 1998)	1		1	1	1	1	

S	t 'n' Lock Manual Toilets (2008 onwards)								
		Repair Kits Available							
		Kit	Part No	Description					
		Α	29045-3000	SERVICE KIT (FROM 2008)					
		В	29040-3000	PUMP ASSEMBLY					
		С	29094-3000	VALVE COVER ASSEMBLY					
		D	29051-2000	PUMP CYLINDER ASSEMBLY					
۱		Е	29047-0000	BASE TO BOWL MOUNTING KIT					





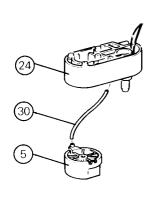
ELECTRIC CONVERSION FOR MANUAL TOILETS

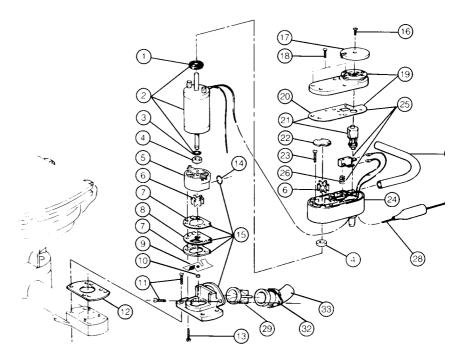


		29	200 Series El	ecti	ric (Conv	
Key	Description Qty per Con-		Part No	Qty per Repair Kit			
		version		Α	В	С	
1	SLINGER (LARGE)	1					
2	MOTOR ASSEMBLY12V	1	29108-0120				
	MOTOR ASSEMBLY24V	1	29108-0240				
3	SLINGER (SMALL)	1		1			
4	SEAL	2		2		2	
5	WASTE PUMP BODY	1				1	
6	IMPELLER	2		2			
7	GASKET (PAPER)	2		2	2	2	
8	WEARPLATE (STAINLESS STEEL)	1			1		
9	CHOPPER PLATE	1	27056 1000				
10	LOCK NUT		37056-1000				
11	MOUNTING SCREW (PAR)			1		1	
12	BASE GASKET (RUBBER)	1	29072-1000				
13	SCREW (WASTE PUMP)	4			4		
14	O-RING	1		1		1	
15	MACERATOR HOUSING	1	29071-1000				
16	SCREW (CONTROL KNOB)	1		1	1	1	
17	CONTROL KNOB	1	29077-1000				
18	SCREW (FLUSH PUMP COVER)	7		1	7	1	
19	FLUSH PUMP COVER ASSY	1	29081-1000				
20	FLUSH PUMP GASKET (CORK)	1	29075-1000	1		1	
21	CONTROL VALVE ASSY	1	29083-1000				
22	WEARPLATE (BRASS)	1			1		
23	SCREW (FLUSH PUMP)	2		1	2	1	
24	FLUSH PUMP BODY	1				1	
25	SWITCH ASSY	1	29103-1000	1			
26	SWITCH SPRING	1				1	
27	HOSE (ALL TOILETS)	1	29035-1000				
28	CABLE ASSY (WITHOUT FUSE)	1	29106-1000				
29	JOKER VALVE	1	29092-1000				
30	BLEED HOSE	1	29019-1010	1		1	
31	PUMPGARD™	1	46400-0000				
32	DISCHARGE FLANGE	1	29091-1000				
33	DISCHARGE ELBOW	1	29029-1000				

ш	ision for mariaal fonets								
	Repair Kits Available								
	Kit	Part No	Description						
	Α	29101-0000	SERVICE KIT						
	В	29109-0000	HARDWARE KIT						
	С	29116-1000	WASTE & FLUSH PUMP BODIES						







ELECTRIC TOILETS

			37010 Serie
Key	Description	Qty per Toilet	Part No
1	Seat & Cover, Compact Size	1	29097-1000
	Seat & Cover, Regular Size	1	29127-1000
1A	Hinge Set (1 pair)	1	
	Compact Toilet		29098-1000
	Regular Toilet		29098-2000
2	Bowl, Compact Size	1	29096-0000
	Bowl, Regular Size	1	29126-0000
3&4	Bowl Spud & Intake	1	58107-1000
	Elbow & O-ring		
5	Hose Clip	1	
6	Hose	1	29035-1001
7	Bowl Installation Hardware	1	18753-0637
	7A Philips Head Screw**	4	
	7B Washer, Starlock**	4	
	7C Hex Nut** (two places)	4	
	7D Washer, Plastic**	4	
	7E Washer Stainless steel**	8	
	7F Nut Cap**	4	
8	O-Ring Bowl/Seal	1	44101-1000



Key	Description	Qty per Toilet	Part No
9	Base Assembly**	1	37004-1000
10	1"-11/2" Hose Adaptor	1	98023-0080
11	Joker Valve* **	1	44106-1000
12	1" Discharge Port**	1	44107-1000
13	Screw**	3	96050-0568
14	Chopper Plate† with Lock Nut	1	37056-1000
15	Macerator Housing†	1	37014-0000
16	Centrifugal Impeller†	1	37006-0000
17	Set Screw†	1	91084-0320
18	O-ring*†	1	43990-0066
19	Sealing Sleeve†	1	37036-1000
20	Screw†	2	91009-009
21	Screw†	2	91010-0130
22	Washer, Plastic*†	2	35445-000
23	Wearplate‡†	1	37018-000
24	Lock Washer #10, Stainless Kit†	4	
25	Screw†	4	91027-001
26	Gasket*†	1	12558-000
27	Flexible Impeller*†	1	6303-0003
28	Body†	1	12554-000
29	Seal & Retainer*†	1	1040-0000
30	Slinger†	1	6342-0000
31	Motors:		
	Motor – 12 Volt†	1	37064-000
	Motor – 24 Volt†	1	37065-000
32	Adaptor	2	93003-0240
33	Switch and Plate	1	37020-000
34	Motor Cover†	1	43990-005
35	Screw Cover (3 each)	1	37003-100
	Service Kit:		37040-000
	Motor/Pump Assy. 12V†		37041-0010
	Motor/Pump Assy. 24V†		37041-001

- Parts supplied with Service Kit 37040-0000.
 Parts included with base 37004-1000.
 Wearplate #23 includes Sealing Sleeve #19 and Pump/Base O-ring #18.
 Parts included in Motor-Pump Assembly.
- (27) (26) To Bowl Elbow (17)

QUIET FLUSH ELECTRIC TOILETS



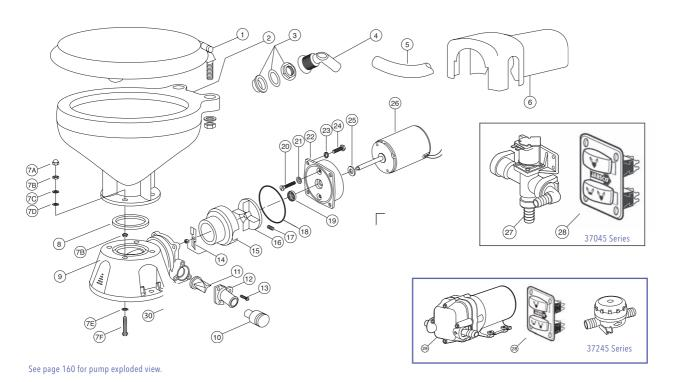
		37045	5 & 37245 Se
Key	Description	Qty per Toilet	Part No
1	SEAT & COVER, COMPACT SIZE	1	29097-1000
	SEAT & COVER, REGULAR SIZE	1	29127-1000
1A	HINGE SET (1 PAIR)	1	
	COMPACT TOILET		29098-1000
	REGULAR TOILET		29098-2000
2	BOWL, COMPACT SIZE	1	29096-0000
	BOWL, REGULAR SIZE	1	29126-0000
3	INTAKE SEAL	1	58107-1000
4	INTAKE ELBOW & O-RING	1	58107-1000
5	HOSE, 6 FEET	1	29035-1031
6	MOTOR COVER	1	37042-1000
7	BOWL INSTALLATION HARDWARE	1	18753-0637
	7A NUT CAP**	4	
	7B HEX NUT**	4	
	7C WASHER, STAINLESS STEEL**	4	
	7D WASHER, PLASTIC**	4	
	7E HEX HEAD SCREW**	4	



Ceries Quiet Flush Toilets Key	Part No
Toilet	
8 O-RING* 1 441	01-1000
9 BASE ASSEMBLY** 1 370	04-1000
10 1"- 1/2" HOSE ADAPTOR 1 980	23-0080
11 JOKER VALVE*** 1 441	06-1000
12 1"- 1½" HOSE ADAPTOR 1 441	07-1000
13 SCREW** 3 960	50-0568
14 CHOPPER PLATE WITH LOCK NUT 1 370	56-1000
15 MACERATOR HOUSING 1 370	14-0000
16 CENTRIFUGAL IMPELLER 1 370	06-0000
17 SET SCREW 1 910	84-0320
18 O-RING* 1 439	90-0066
19 SEAL 1 104	40-0000
20 SCREW 2	
21 WASHER, PLASTIC* 2 354	45-0000
22 SEAL HOUSING 1 370	43-1000
23 LOCK WASHER, STAINLESS STEEL 4	
24 SCREW 4 910	27-0011
25 SLINGER 1 634	42-0000
26 MOTOR - 12 VOLT 1 187	53-0554
MOTOR - 24 VOLT 1 187	53-0555
27 SOLENOID VALVE & SYPHON BREAKER	
12 VOLT 1 370	38-1012
24 VOLT 1 370	38-1024
28 SWITCH PANEL 1 370	47-2000
29 RINSE PUMP 12 VOLT 1 316	31-0092
RINSE PUMP 24 VOLT 1 316	31-0094
30 SCREW COVER (3 EACH) 1 370	03-1000
31 PUMPGARD 1 464	00-0000
SERVICE KIT 901	97-0000
MOTOR & WASTE PUMP ASSY 12V 1 370	72-0092
MOTOR & WASTE PUMP ASSY 24V 1 370	72-0094

*Parts Supplied with Service Kit. **Parts included with base 37004-1000.

37045 exploded view



DESIGNER STYLE ELECTRIC TOILETS - DISCONTINUED

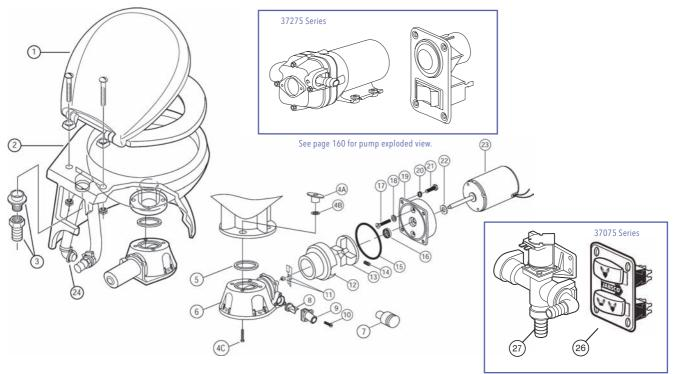
37275 & 37075 Series Designer Style Electric Toilets Qty Part No Key Description per Toilet Seat and Cover 37078-1000 Bowl, Compact Size, White 37076-0010 Bowl Spud and _" barbed adaptor 18753-0609 **Bowl Installation Hardware** 18753-0604 4 Tee Nut** Washer, Plastic** 4B 4 Socket Head Screw ** 4 5 Gasket* 37017-0000 1 Base Assembly** 37004-1000 1"- 1 1/2" Hose Adaptor 98023-0080 Joker Valve* **

1" Discharge Port**



grier	Style Liectific Ioliets		
Key	Description	Qty per	Part No
		Toilet	
10	Screw**	3	96050-0568
11	Chopper Plate with Lock Nut	1	37056-1000
12	Macerator Housing	1	37014-0000
13	Centrifugal Impeller	1	37006-0000
14	Set Screw	1	91084-0320
15	O-ring*	1	43990-0066
16	Seal	1	1040-0000
17	Screw	2	
18	Washer, Fibre*	2	35445-0000
19	Seal Housing	1	37043-1000
20	Lock Washer #10, Stainless Steel	4	
21	Screw	4	91027-0011
22	Slinger	1	6342-0000
23	Motor – 12 Volt	1	18753-0554
	Motor – 24 Volt	1	18753-0555
24	Evacuation Hose Kit	1	37087-0000
25	Rinse Pump		
	12 Volt EMC	1	31631-0092
	24 Volt EMC	1	31631-0094
26	Switch Panel	1	37047-2000
	Service Kit	1	90197-0000
	Motor & Waste Pump Assembly		
	12 Volt	1	37072-0092
	24 Volt	1	37072-0094
27	Solenoid Valve & Syphon Breaker		
	12 Volt	1	37038-1012
	24 Volt	1	37038-1024
28	Pumpgard	1	46400-0000

^{*}Parts supplied with Service Kit. **Parts included with base 37004-1000.



DELUXE FLUSH 14" AND 17" ELECTRIC TOILETS



		58	3060, 58260,	58	080	, 58	3280 C)el	uxe Flush 14'	' Toil	ets				
(ey	Description	Qty	Part		Qty pe		Ke	у	Description		Qty	Part		ty pe	
		per	No	Se	rvice	Kit					per	No	Sei	vice	Kit
		toilet		Α	В	С					toilet		Α	В	С
1	SEAT & LID SET	1	58104-1000				31	1	SOLENOID VALVE		1	37038-1012			
2	HINGE KIT, PAIR	1	58105-1000					I	SOLENOID VALVE		1	37038-1024			
3	RINSE INTAKE SEAL & ELBOW	1	58107-1000				32	2	RINSE PUMP 12v		1	31331-0092			
4	SUPPORT STRAP, DISCHARGE HOLE	1	SEE KITS	1	1				RINSE PUMP 24v		1	31331-0094			
5	SUPPORT STRAP, MOTOR		SEE KITS	1	1		33	3	PUMP GUARD		1	46400-9500			
6	SUPPORT BLOCK, MOTOR		SEE KITS	1	1										
7	14" BOWL, ANGLED BACK	1	58048-1000							Servic	e Kits Av	ailable			
	14" BOWL, VERTICAL BACK		58068-1000				Kit	ŧΤ	Part No			Description			
	17" BOWL, ANGLED BACK	1	58028-1000						58100-2000	NANIC	R SERVI				
	17" BOWL, VERTICAL BACK	1	58038-1000				A B	_							
3	HOSE CLIP LARGE	1	SEE KITS	1	1		<u>_</u>	+	58103-1012 58103-1024		ASSEM ASSEM				
9	INLET HOSE, FLUSH PUMP	1	SEE KITS	1	1		C		58103-1024		ROL KIT	DLI, Z4V			
0	HOSE CLIP, MEDIUM	1	SEE KITS	1	1				JUUZ J-1000	CONT	NOL KII				
1	SCREW, LONG	3	SEE KITS	1	4										
2	SCREW, SHORT NUT	7	SEE KITS SEE KITS	2	7										
3 4	PUMP BODY, UPPER	1	SEE KITS	2	1								1		
5	RING SEAL	1	SEE KITS	1	1										
6	NUT	1	SEE KITS	1	1								-		
7	WASHER	1	SEE KITS	1	1							_			
8	IMPELLER	1	SEE KITS		1				The same of						
9	CERAMIC SEAL	1	SEE KITS	1	1										
0	PUMP BODY, LOWER	1	SEE KITS		1										
1	MOTOR 12v	1	SEE KITS		1										
	MOTOR 24v	1	SEE KITS		1										
2	OUTLET HOSE, PUMP	1	SEE KITS	1	1										
3	CLIP, SMALL	2	SEE KITS	2	2										
4	NON-RETURN VALVE ASSEMBLY	1	58109-1000												
5	JOKER VALVE	1	29092-1000												
6	CONTROL BOX - ELECTRONICS	1	SEE KITS			1									
27	HEAT SHRINK SLEEVE, CONTROL CABLE	1	SEE KITS			1			100						
28	PANEL	1	SEE KITS			1				The same of					
29	JABSCO WHITE FASCIA PANEL	1	SEE KITS			1									
30	ADAPTER PLATE	1	SEE KITS			1		(26	5) (27)	(3)	9	29			
)—													580	80 Sei	ies
<u>)</u> —									(28)		~		33)		,
)—)—							24) (F	7 &		N (S)		
5)—				1 //-	/ 				13				582 582	60 Sei 80 Sei	ries

DELUXE FLUSH 17" ELECTRIC TOILETS *UNTIL 2009

In 2009 the design of the Deluxe Flush Pump Assembly and Control Panel was updated.

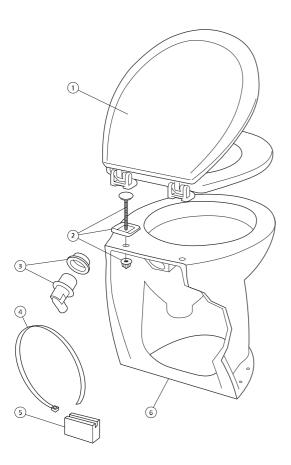
If you have a toilet manufactured before 2010 and want to purchase a service kit you need part number 58100-1000 - there are different size hoses used on the different designs.

The design of the pump assembly (B) was changed but you can purchase the new pump design, see previous page.

The style of the control kit(C) was also updated but the new design can be used to replace this, see previous page.

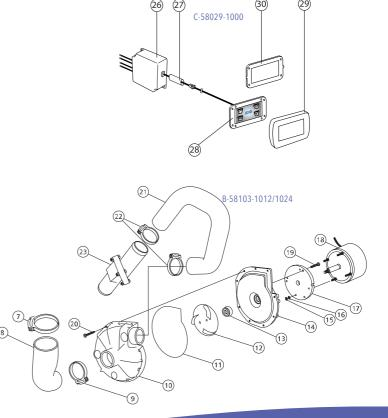
58020 Series 58040 Series





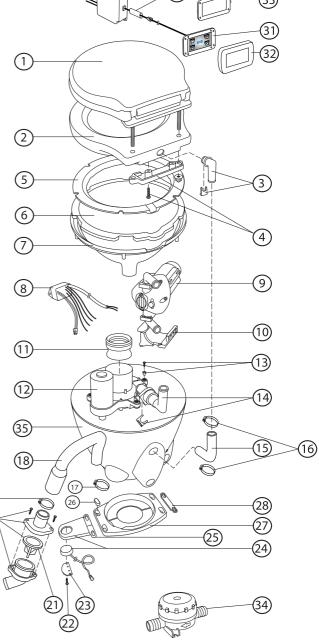






LITE FLUSH ELECTRIC TOILETS

				5850	00	Ser	ies	Lite	Flush	n Toilets
Key	Description Qty		Part Qty per		Qty per			Rep	air Kits Availa	
		Per	No	F	≀epa	ir Kit			Kit	Part No
		Toilet		Α	В	С	D		Α	58550-1000
1	SEAT AND LID	1	58530-1000B						В	58540-1012
2	TOP	1								58540-1024
3	INTAKE ELBOW AND CLIP	1							С	58555-1000
4	SEAT AND LID CLAMP KIT	1							D	58552-1000
5	TOP BOWL SEAL	1	58514-1000							58541-1000
6	CERAMIC BOWL	1						١ '		
7	CLAMP RING	1						1		
8	CONTROL BOX (FOOTSWITCH)	1	SEE KITS			1		1		
9	RINSE PUMP 12V	1	31331-0092					1		
	RINSE PUMP 24V	1	31331-0094					1		
10	RINSE PUMP BRACKET	1						1		
11	BOWL OUTLET SEAL	1	SEE KITS		1					
12	PUMP ASSEMB Y 12V	1	SEE KITS		1			1		
	PUMP ASSEMB Y 24V	1	SEE KITS							
13	PUMP ASSY FIXINGS	4	SEE KITS		1			1	\mathcal{C}	
14	DISCHARGE ELBOW AND CLIP	1	SEE KITS		1					
15	INLET HOSE	1	SEE KITS	1				1		1/
16	SMALL HOSE CLIP	2								/
17	MEDIUM HOSE CLIP	1						1		(
18	OUTLET HOSE	1	SEE KITS	1						(
19	LARGE HOSE CLIP	1							G	
20	NON RETURN VALVE ASSEMBLY	1	58109-1000						(
21	JOKER VALVE	1	29092-1000							
22	SCREW, FOOTSWITCH	2								- ,
23	SWITCH SUPPORT	1							(ソ <u></u>
24	FOOTSWITCH	1	SEE KITS			1				/
25	SWITCH MOUNT	1							(5
26	SCREW COVERS	4							(
27	BASE	1								, "
28	FOOT PANEL BLANK	1	SEE KITS			1	2		(7)	′)——
29	CONTROL BOX	1	SEE KITS				1			-
30	HEAT SHRINK SLEEVE	1	SEE KITS				1			
31	PANEL	1	SEE KITS				1		(8	
32	JABSCO WHITE FASCIA PANEL	1	SEE KITS				1		0	
33	ADAPTOR PLATE	1	SEE KITS				1			1
34	PUMPGARD	1	46400-0000							



Description

29)

PUMP ASSEMB LY KIT 12V PUMP ASSEMB LY KIT 24V

PULLEY AND BELT KIT

CONTROL KIT (FOOTSWITCH) CONTROL KIT (PANEL)

Available

HOSE KIT



JABSCO

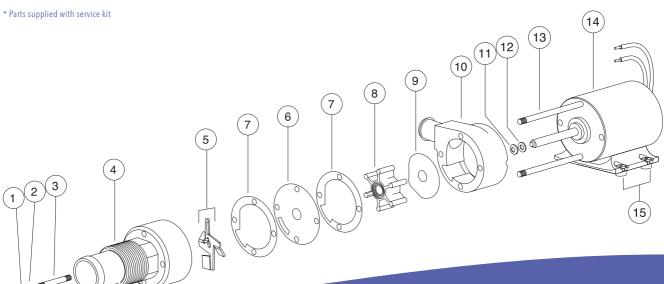
Service Parts 13

18590 SERIES RUN-DRY MACERATOR PUMP

	18590 Series Run-Dry Macerator Pump								
Key	Description	Qty	Part No						
1	ACORN NUT	4	91085-0340						
2	FIBER WASHER*	4	SP1613-0140						
3	STUD*	2	17288-0010						
4	MACERATOR HOUSING	1	18594-1000						
5	CHOPPER BLADE KIT	1	37056-2000						
6	WEARPLATE, LARGE	1	18597-1000						
7	GASKETS (2 EACH PER KIT)*	1	18596-1000						
8	IMPELLER*	1	6303-0003						
9	WEARPLATE, SMALL	1	12316-1002						
10	BODY*	1	18593-1000						
11	SEAL*	1	1040-0000						
12	SLINGER	1	6342-0000						
13	STUD	2	17288-0000						
14	MOTOR 12 VOLT	1	17246-1012						
	MOTOR 24 VOLT	1	17246-1024						
15	GROMMETS (SET OF 4)	1	92900-0120						
	SERVICE KIT	1	18598-1000						







REPLACEMENT BULB GUIDE

	Chrome Remo	te Co	ntrol S	earch	lights
Dia-	Searchlight	Volts	Watts	Candle	Sealed Beam
meter	Model			Power	Number
"/mm				x 1000	
SEAI	ED BEAMS FOR CURRE	NT SEF	RIES		
5"	61022, 62022-Series	12	100	100/50	67296-0000
130	61026, 62026-Series				
6"	63020, 63022-Series	12/24	100	200/50	64046-0006
150		12/24	100	200/30	64046-0006
7"	61040, 62040-Series	12	100/100	200/50	67262-0000
180		24	170	230	18753-0447
8"	61042, 62042-Series	24	250	500	98040-0520
200					
SEAL	ED BEAM BULBS FOR (OLDER I	LIGHTS (N	IOT IN C	ATALOGUE)
5"	61020-Series				
130	61024-Series	12	100/100	100/50	
	61025-Series				67296-0000
7"	43630-Series,	12	100	49	43990-0048
180		24	450	450	66165-0000
	40017,40027,40170	12	100	49	43990-0048
	40173,40244,40324	24	400	200/50	66165-0000
	61041-3002	24	400	200/50	66165-0000
5³/4"	40014, 40025,	12	N/A	75	98040-0020
145	40049		, i	/3	30040-0020
HA	LOGEN BULBS - SEALED	BEAM			
5"	61025-4008	12	55	N/A	43990-0022
130					
5"	61026-4008	12	55	N/A	43990-0022
130					
	NON BULBS				
7"	62040-4002X	12	35	680	1000215-01K
180	62040-4006X	24	35	680	1000215-01K

Plastic Remote Control Lights									
Model	Volts	Watts	Amps	Candle Power	Bulb Number				
135 SL									
60020-0000	12	50	4	100,000	18753-0178				
60020-0024	24	50	2	100,000	18753-0178				
155 SL									
61050-0080	12	50	5	100,000	18753-0528				
61050-1224	12/24	50	5	100,000	18753-0528				
146 SL									
60080-0012	12	50	4	175,000	18753-0455				
60080-0024	24	50	2	175,000	18753-0455				
233 SL									
60233-1224H	12/24	55	5	225,000	1000193-01K				
255 SL									
60010-0012/2012	12	50	4	200,000	18753-0336				
60010-0024/2024	24	50	2	200,000	18753-0336				
DOCKING LIGHTS (OBSOLETE)									
42440-0000	12	100	7.5		18753-0287				
			(each)						
42440-0024	24	150	4.0		18753-0462				
			(each)						

Obsolete Reflector Lights							
Dia-	Searchlight	Volts	Watts	Candle	Bulb		
meter	ter Model			Power	Number		
"/mm				x 1000			
61/2"	40915,40018,40122	12	72	N/A	98039-0020		
165	40500,40503,40533						
Thru	40544,40577,40703,	32	115	N/A	98039-0060		
	40733,40744,40800						
10"	40803,40833,40844,						
255	40877						
6"	63042-0012	12	35	600	64046-0007		
150	63042-0024	24	35	600	64046-0008		

